



EMX3 Soft Starter

THE EMX3 IS THE LATEST DEVELOPMENT IN SOFT STARTERS PROVIDING A COMPLETE MOTOR STARTING AND MANAGEMENT SYSTEM.

WITH AN IMPRESSIVE RANGE OF FEATURES IN A SINGLE USER FRIENDLY PACKAGE, NEVER BEFORE HAS MOTOR CONTROL BEEN SO SIMPLE.



MORE CONTROL

Not only does the EMX3 soft starter feature Constant Current and Current Ramp, but the EMX3 is the world's first soft starter to control acceleration. We call it Adaptive Acceleration control or XLR-8.

According to your application requirements you can now select between early, constant or late acceleration/deceleration. This level of choice is only available from AuCom.

More control means smarter starts and smoother stops that reduce downtime and eliminate water hammer problems.

EASY TO USE

The EMX3 is easy to use during installation, commissioning, operation and even trouble shooting.

Quick setup gets your machinery running in next to no time, informative screens advise your operator on the performance of your motor and real language trip messages pinpoint exactly where any issues lie.

Options for control wiring from the top, bottom or left side provide greater flexibility, plus unique wiring looms and cable retainers make for a faster, tidier install. You'll soon experience how easy the EMX3 is to use.

FEATURE SET

The EMX3 is a smart, dependable and easy to use soft starter. New design features make the EMX3 the perfect solution for quick set-up or more customised control, including:

- Large LCD screen with multi-language feedback
- Remote mountable keypad station
- Intuitive programming
- Advanced start and stop control functions
- A complete range of motor protection features
- Extensive performance monitoring and event logging



XLR-8: ADAPTIVE ACCELERATION CONTROL



XLR-8: ADAPTIVE ACCELERATION CONTROL

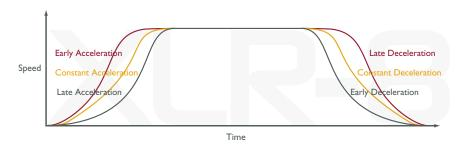
AuCom's new EMX3 soft starter introduces a new generation in soft start technology: XLR-8 Adaptive Acceleration Control. XLR-8 gives you an unprecedented level of control over your motor's acceleration and deceleration profiles.

Using XLR-8, the soft starter learns your motor's performance during start and stop, then adjusts control to optimise performance. Simply select the profile that best matches your load type and the soft starter automatically ensures the smoothest possible acceleration for your load.

Contact your local distributor to see an EMX3 demonstration today.

THE EMX3 SIMPLIFIES
THE INSTALLATION AND
OPERATION OF MOTOR
STARTING SYSTEMS TO
REDUCE INSTALLATION
COST AND TIME.

ADAPTIVE ACCELERATION PROFILE OPTIONS



Adaptive acceleration offers three start and stop profiles according to your needs.



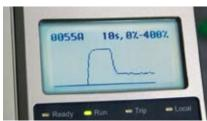


EASY TO UNDERSTAND DISPLAY



REAL LANGUAGE IN REAL TIME

AuCom wants to make your job easy, so the EMX3 gives real-language feedback messages, so you don't have to look up codes to know what's happening. With real-time metering displays and a 99place event log recording time-stamped details of operation and performance, it has never been easier to track how your motor is behaving.



GRAPHICAL DISPLAY

In many cases we've done away with language altogether, using real-time graphs of motor operating performance and current to quickly and clearly illustrate exactly how your motor is performing.



REMOTE DISPLAY MOUNTING

The keypad is easily mounted on the exterior of your enclosure, using an optional keypad mounting kit. When mounting multiple soft starters in a single enclosure, this allows centralised control from a single location, with all the relevant information. Mount a number of displays next to each other for quick diagnosis of problems. (IP65 when mounted).

METERING AND MONITORING

The EMX3 delivers an extensive range of information to replace an additional powermeter (Amps, kW, kVA, pf).

PROGRAM MULTIPLE UNITS

When programming multiple units, simply plug the keypad into different starters for immediate download of your data. No fuss, no trouble – a smoother start in every sense.







SCR CONDUCTION







USER-PROGRAMMABI E SCREEN







TRIP MESSAGES



EASY TO INSTALL, EASY TO OPERATE

SMARTER STARTING

The EMX3 puts you in control of motor starting. Depending on your application requirements you can select the best soft start control method.

For applications requiring precise control of motor start current the EMX3 offers a choice of Constant Current or Current Ramp start modes. For superior control over acceleration or deceleration choose XLR-8 Adaptive Acceleration Control.

SMOOTHER STOPPING

XLR-8 also provides precise control over soft stopping and is ideal for applications requiring a smoother soft stop. XLR-8 is ideal for low inertia loads such as pumps and conveyors, and can substantially reduce or eliminate the effects of water hammer.



EASIER INSTALLATION

If space is at a premium in your motor control centre, the EMX3's compact size will save you space and trouble. Internal bypass contactors, built-in monitoring and indicators, and extensive on-board input and output functionality reduce the need for space and cost of external equipment, as well as simplifying installation.

BRAKING

For high inertia loads, the EMX3 incorporates AuCom's latest braking algorithm, letting you take precise control over the motor's stopping time. Shorter stopping times help improve your production efficiency by reducing downtime between operating cycles.

ADVANCED OPERATION

To meet the unique requirements of your application, the EMX3 offers a range of advanced features. The EMX3 meets the needs of specific applications including:

- Pumping (e.g. high head applications)
- Compressors (optimising load control)
- Bandsaws (easy blade alignment)
- Irrigators (built-in timer).

SIMULATIONS

Need to test the installation before connecting a motor? The EMX3 simulation functions let you test the soft starter's operation, external control circuits and associated equipment without connecting the soft starter to line voltage or a motor. The EMX3 has three simulation modes:

- **Run simulation:** simulates a motor starting, running and stopping to ensure correct installation.
- **Protection simulation:** simulates activation of each protection mechanism to confirm correct protection response.
- **Signalling simulation:** simulates output signalling.



REMOVABLE CONNECTORS & UNIQUE WIRING LOOM

Installation is easy with plug-in control terminal blocks. Simply unplug each block, complete the wiring and re-insert the block.

Using the EMX3's unique and flexible cable ways, cables can be efficiently organised for wiring from either the top, left or from below.



FASTER COMMISSIONING

The EMX3 has been designed for ease of use, and the user-friendly menu is no exception. After a tidy installation, a quick setup guide helps you configure the starter for common applications by suggesting a typical setting, which you can then fine tune to suit your needs, all accessible from the easy to use keypad.



FEATURES

MOUNTING HOLES FOR EASY MOUNTING AND REMOVAL

TOP AND BOTTOM CABLE RETAINERS FOR TIDIER WIRING

SMALL FOOTPRINT AND DEPTH SAVES SPACE



LARGE VIEWABLE SCREEN WITH REAL LANGUAGE TEXT, NO MORE TRIP CODES!

STATUS LEDS FOR IMMEDIATE FEEDBACK

START, STOP, RESET, LOCAL/REMOTE PUSH BUTTONS

SHORTCUT BUTTONS FOR QUICK ACCESS TO COMMON TASKS

IP65 REMOVABLE KEYPAD FOR MOUNTING ON CABINET EXTERIOR

EASY ACCESS DOOR HIDES CABLES FROM OPERATOR, BUT ALLOWS EASY ACCESS FOR INSTALLERS

UNIQUE WIRING LOOM SEPARATES WIRES FOR EASY INSTALL AND ALLOWS ACCESS FROM TOP, LEFT OR BOTTOM FOR MORE FLEXIBILITY

STARTING FUNCTIONS

- XLR-8 adaptive acceleration
- Constant current start mode
- Current ramp start mode
- Kickstart

STOPPING FUNCTIONS

- XLR-8 adaptive deceleration
- TVR soft stop
- Brake mode
- Coast to stop

KEYPAD

- Remote mounting option
- Status LEDs
- Easy to read screen
- Real language feedback
- Multi-language options
- Shortcut buttons

PROTECTION

- Fully customisable protection
- Motor thermal model
- Motor thermistor input
- Phase sequence
- Undercurrent
- Instantaneous overcurrent
- Auxilary trip input
- Heatsink overtemperature
- Excess start time
- Supply frequency
- Shorted SCR
- Power circuit
- Motor connection
- RS485 failure
- Motor overload
- Current imbalance
- Ground fault (optional)

ADDITIONAL FEATURES

- Starter communication timeout
- Network communication trip
- Auto detection of inline or inside delta power connection
- Programmable auto start/stop
- 24 VDC auxiliary power supply
- PTI00 (RTD) input
- Real time clock with battery backup
- Powerthrough enables the choice of continuous operation despite a power assembly failure. This allows production to continue while longterm remedial action can be taken.
- Forward and reverse jog function
- I/O expansion card (optional)



SPECIFICATIONS

SPECIFICATIONS

		 1

Supply

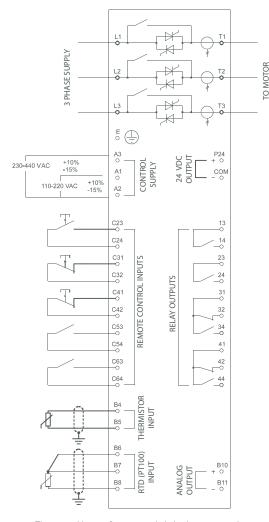
Inputs

Outputs

Relay outputs	10 A at 250 VAC resistive
	5 A at 250 VAC, ACI5 pf 0.3
Run Relay (23, 24)	
Programmable Outputs	
Relay A (13, 14)	Normally Open
Relay B (31, 32, 34)	Changeover
Relay C (41, 42, 44)	Changeover
Analog Output (BIO, BII)	0-20 mA or 4-20 mA
24 VDC Output (P24 COM)	200 mA

Environmental

Protection	
EMX3-0023B ~ EMX3-0105B	IP20 & NEMAI
EMX3-0145B ~ EMX3-1600C	IP00
Operating temperature	10 °C ~ 60 °C
Storage temperature	10 °C ~ 60 °C
Humidity	. 5% to 95% Relative Humidity



The internal bypass feature is included only on units with the suffix 'B'.











(Some certification pending at the time of print.)



EMX3 PRODUCT RANGE

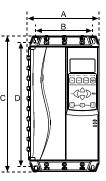


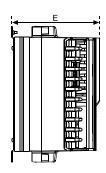
The EMX3 comes in a range of sizes to suit the demands of your application. See rating and sizes for details.

DIMENSIONS AND WEIGHTS

	Α	В	С	D	E	Weight	1
Model	mm (inches)	mm (inches)	mm (inches)	mm (inches)	mm (inches)	kg (lbs)	
EMX3-0023B							Ì
EMX3-0043B					192.2	3.2	
EMX3-0050B					(7.57)	(7.05)	
EMX3-0053B	156.4	124.0	294.6	278.0] (
EMX3-0076B	(6.16)	(4.88)	(11.60)	(10.94)		3.5 (7.22)	
EMX3-0097B					222.7	4.8	
EMX3-0100B					(8.77)	(10.58)	
EMX3-0105B						(10.50)	
EMX3-0145B							
EMX3-0170B	282	250	438	380	250	16	
EMX3-0200B	(11.10)	(9.84)	(17.24)	(14.96)	(9.84)	(35.27)	
EMX3-0220B							
EMX3-0255C	390 (15.35)	320 (12.60)	417 (16.42)	400 (15.75)	281 (11.06)	25 (55.12)	
EMX3-0360C							
EMX3-0380C	420	220	F 4F	522	299	F0 F	
EMX3-0430C	430 (16.93)	320 (12.60)	545 (21.46)	(20.55)	(11.77)	50.5 (111.33)	
EMX3-0620C	(10.70)	(.2.00)	(2)	(20.00)	()	(
EMX3-0930C							
EMX3-1200C	574	F00	750	727	2/1	127	
EMX3-1410C	(22.60)	500 (19.69)	(29.53)	(28.62)	361 (14.21)	136 (299.83)	
EMX3-1600C	(22.00)	(17.07)	(27.55)	(20.02)	(121)	(277.03)	

For EMX3-0145B \sim EMX3-1600C, dimensions A & C are the unit footprint. Bus bars are not included as this dimension will vary with bus bar configuration.





COMPACT DESIGN

The design of the EMX3 allows for multiple units to be mounted side by side, or in a bank of starters due to the flexibility in cabling options. Internally bypassed starters further reduce the overall size of your soft starter.

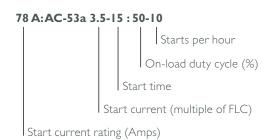


CURRENT RATINGS (IN-LINE CONNECTION)

	Light	Medium	Heavy	Severe	
Model	AC53b 3.0-10:350	AC53b 3.5-15:345	AC53b 4.0-20:340	AC53b 4.5-30:330	
EMX3-0023B	23 A	20 A	17 A	15 A	
EMX3-0043B	43 A	40 A	34 A	29 A	
EMX3-0050B	50 A	44 A	37 A	30 A	
EMX3-0053B	53 A	53 A	46 A	37 A	
	AC53b 3.0-10:590	AC53b 3.5-15:585	AC53b 4.0-20:580	AC53b 4.5-30:570	
EMX3-0076B	76 A	64 A	55 A	47 A	
EMX3-0097B	97 A	82 A	69 A	58 A	
EMX3-0100B	100 A	88 A	74 A	61 A	
EMX3-0105B	105 A	105 A	95 A	78 A	
EMX3-0145B	145 A	123 A	106 A	90 A	
EMX3-0170B	170 A	145 A	121 A	97 A	
EMX3-0200B	200 A	189 A	160 A	134 A	
EMX3-0220B	220 A	210 A	178 A	148 A	
	AC53a 3.0-10:50-6	AC53a 3.5-15:50-6	AC53a 4.0-20:50-6	AC53a 4.5-30:50-6	
EMX3-0255C	255 A	222 A	195 A	171 A	
EMX3-0360C	360 A	351 A	303 A	259 A	
EMX3-0380C	380 A	380 A	348 A	292 A	
EMX3-0430C	430 A	413 A	355 A	301 A	
EMX3-0620C	620 A	614 A	515 A	419 A	
EMX3-0650C	650 A	629 A	532 A	437 A	
EMX3-0790C	790 A	790 A	694 A	567 A	
EMX3-0930C	930 A	930 A	800 A	644 A	
EMX3-1200C	1200 A	1200 A	1135 A	983 A	
EMX3-1410C	1410 A	1355 A	1187 A	1023 A	
EMX3-1600C	1600 A	1600 A	1433 A	1227 A	

All ratings are at 40 $^{\circ}\text{C}$ and <1000 metres. To calculate inside-delta ratings, multiply by 1.5

 $\label{eq:auCom} AuCom\ ratings\ are\ detailed\ using\ the\ AC53\ utilisation\ code\ specified\ by\ IEC60947-4-2.$





ACCESSORIES/OTHER FEATURES

COMMUNICATION MODULES



The EMX3 supports network communication using Profibus, DeviceNet and Modbus RTU protocols, via an easy-to-install communication interface.

PC SOFTWARE

Using AuCom's custom designed WinMaster software you can control, monitor and program your EMX3 from your desktop computer.

INPUT/OUTPUT CARD



These hardware expansion cards suit users who require additional inputs and outputs or advanced functions. Each EMX3 can support one expansion card.

The input/output expansion card adds:

- 2 x inputs
- 3 x relay outputs
- I x analog input
- I x analog output

RTD AND GROUND FAULT



The RTD and ground fault protection card provides the following additional inputs:

- 6 x PTI00 RTD inputs
- I x ground fault input

To use ground fault protection a 1000:1 5 VA current transformer is also required.



VOLTAGE MEASUREMENT CARD

The voltage measurement card allows real-time monitoring of mains voltage, eliminating the need for external devices. The voltage measurement card enhances undervoltage and overvoltage protection.



FINGER GUARDS

This option ensures personnel safety by preventing accidental contact with live terminals The finger guard kit fits the EMX3-0145B to EMX3-0220B and provides IP20 protection when used with 22 mm plus size cables.



ADJUSTABLE BUS BAR CONFIGURATION

The bus bars on models EMX3-0360C \sim EMX3-1600C can be adjusted for top or bottom input and output as required. This flexibility allows you optimisation of your switchboard layout.



THE SOFT START SPECIALISTS

AuCom has a range of industry leading products utilising the latest technology. Our experts are the go-to guys for soft starters, so let our sales team become your engineering resource for everything soft start.

Whether you are involved in pumping, forestry, petrochemical, mining or the marine industry, we'll work with you to find a solution.

And why are we so good?

Because we're the soft start specialists.





Shaded areas indicate the growing network of over 30 AuCom distributors worldwide. A complete list of distributors is available at **www.aucom.com**

OTHER AUCOM PRODUCTS

AuCom offers a complete range of soft starters, with a solution for your soft starting requirement. Whether you need a simple product for starting only, or a comprehensive solution for your motor control and protection needs, you can trust AuCom to offer a product to match.

	Soft Start	Motor Protection	Advanced Interface	Internal Bypass	Power Range	Voltage Range
CSX					≤ 200 A	≤ 575 VAC
CSXi					≤ 200 A	≤ 575 VAC
IMS2	•	•	•		≤ 2361 A	≤ 690 VAC
EMX3					≤ 2400 A	≤ 690 VAC
MVS			•		≤ 390 A *	≤ 13.8 kV

* Ratings higher than 390 A available on request.

CSX SOFT START CONTROLLER



An advanced soft start controller designed for use in motor control centres. Easily incorporated into any control circuit and suitable for use with any type of motor protection device.

CSXI COMPACT SOFT STARTER



A compact soft starter providing constant current soft start control plus essential motor protection.
A complete motor control solution in a single compact design.

IMS2 DIGITAL SOFT STARTER



A comprehensive motor management system providing selectable soft start and soft stop control, advanced motor/load protection systems and extensive control & interface features.

MVS MEDIUM VOLTAGE SOFT STARTER



An advanced motor management system for medium voltage motors. MVS soft starters provide a full range of soft start control, motor/load protection and other features.

For more information on AuCom products, contact your local distributor:



123 Wrights Road

Christchurch 8440

New Zealan

F +64 3 338 8104

W www.aucom.com

© 2007 AuCom Electronics Ltd. As AuCom is continuously improving its products it reserves the right to modify or change the specification of its products at any time without notice. The text, diagrams, images and any other literary or artistic works appearing in this brochure are protected by copyright. Users may copy some of the material for their personal reference but may not copy or use material for any other purpose without the prior consent of AuCom Electronics Ltd. AuCom endeavours to ensure that the information contained in this brochure including images is correct but does not accept any liability for error, omission or differences with the finished product.